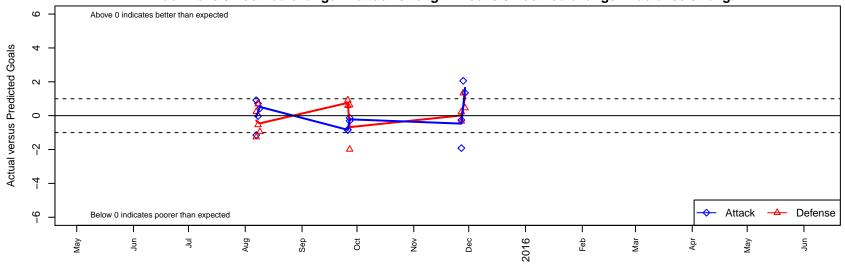
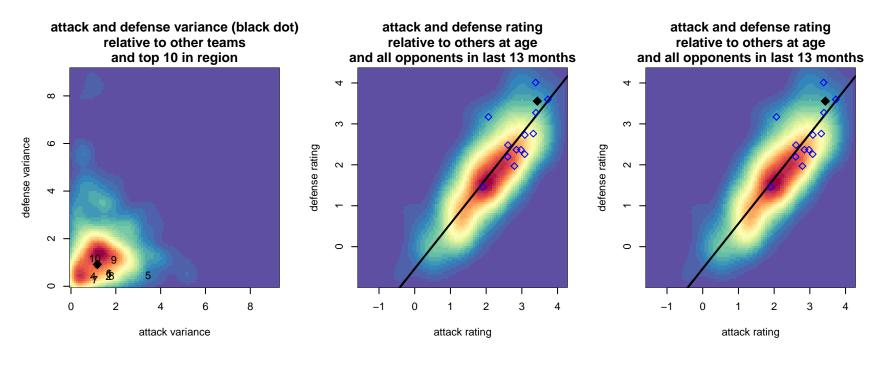
San Jose Earthquakes East Valley Blue B00

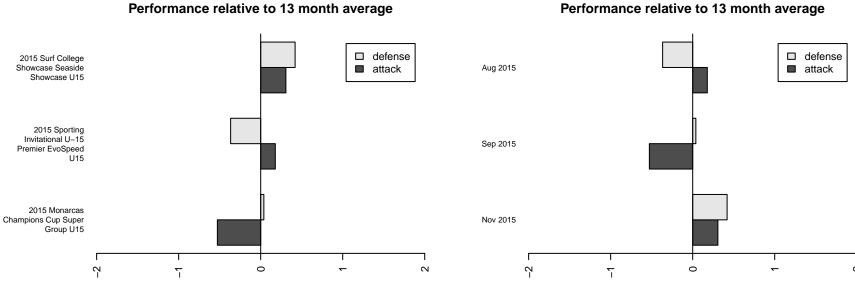
San Jose, CAN B00 total strength=1808 attack=30.99 defense=35.01 alt names used:

EARTHQUAKES – EAST VALLEY 00B BLUE (2015 Sporting Invitational U–15 Premier EvoSp EARTHQUAKES – EAST VALLEY 00B BLUE (2015 Monarcas Champions Cup Super Group I EARTHQUAKES – EAST VALLEY 00B BLUE (2015 Surf College Showcase Seaside Showcase Showcase Seaside Showcase Showcase

San Jose Earthquakes East Valley Blue B00 Dots are actual minus expected GF (blue circles) and GA (red triangles). Blue line is smoothed change in attack strength. Red is smoothed change in defense strength.

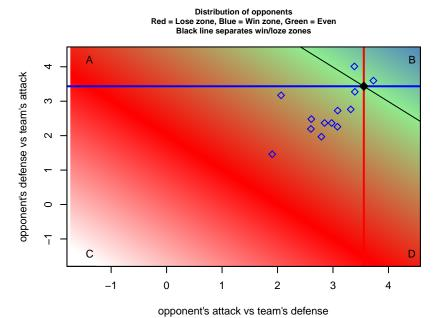






average number of goals per game relative to expected

average number of goals per game relative to expected



olot. A=Neither has attack advantage, B=Opponent has both attack and defense advantage, C=Opponent has both attack and defense disadvantage, D=Both have

ite	home		away		venue	pred.home	pred
11–29	San Jose Earthquakes East Valley Blue B00	4	San Diego Surf SC Academy Select B00	0	2015 Surf College Showcase Seaside Showc	2.66	0.
11–28	West Coast FC B00	0	San Jose Earthquakes East Valley Blue B00	3	2015 Surf College Showcase Seaside Showc	1.33	0.
11–27	Notts Forest Red B00	0	San Jose Earthquakes East Valley Blue B00	1	2015 Surf College Showcase Seaside Showc	0.22	1.
11–27	San Jose Earthquakes East Valley Blue B00	0	Albion SC White B00	1	2015 Surf College Showcase Seaside Showc	1.92	0.
09–27	San Jose Earthquakes East Valley Blue B00	4	Northbay YSL Timbers B00	0	2015 Monarcas Champions Cup Super Group	4.31	0.
09–27	Galt FC B00	3	San Jose Earthquakes East Valley Blue B00	1	2015 Monarcas Champions Cup Super Group	1.01	1.
09–26	Stockton Monarcas FC Academy B00	0	San Jose Earthquakes East Valley Blue B00	1	2015 Monarcas Champions Cup Super Group	0.92	1.
09–26	San Jose Earthquakes East Valley Blue B00	2	Napa United Academy Red B01	0	2015 Monarcas Champions Cup Super Group	2.85	0.
08-09	Santa Clara Sporting Green B00	2	San Jose Earthquakes East Valley Blue B00	1	2015 Sporting Invitational U-15 Premier	1.05	0.
08-08	Heritage SC Hotspurs B00	0	San Jose Earthquakes East Valley Blue B00	3	2015 Sporting Invitational U-15 Premier	0.69	3.
80–80	San Jose Earthquakes East Valley Blue B00	4	Bay City SC B00	1	2015 Sporting Invitational U-15 Premier	3.28	0.
08-07	San Jose Earthquakes East Valley Blue B00	4	MVLA SC Vipers Blue B00	2	2015 Sporting Invitational U-15 Premier	3.09	0.
08-07	San Jose Earthquakes East Valley Blue B00	6	Davis Legacy 01 White B00	0	2015 Sporting Invitational U-15 Premier	7.15	0.